



# IBERDRILL

Drilling Machines

General Catalogue

Bench Drilling machines Column Drilling machines Drill Batteries Special Constructions





# Your drilling and tapping specialist because of:

### **TRADITION**

The grey of steel and the green of our valleys. Tenacity, hard work and ambition. From the Basque Country, the heart of the Spanish machine -tool industry, with over 50 years devoted to precision engineering and the manufacturing of drills, IBERDRILL has a level of "know-how" which is widely recognised within the sector.

### INTERNATIONALISATION

Open to the world. The competitiveness of our products and our international recognition explain why three in every four of our machines are for export. Their destinies are industrially developed countries such as Germany, France, Switzerland, Italy, Belgium, Usa, Canada, Denmark, etc., with machines installed in the five continents and in the world's leading industries.

### **LEADERSHIP**

The fact that we are the preference and reference in many national and international industries and tenders is the outcome of having fully satisfied the expectations and demands of the users of our machines.

### RESEARCH AND DEVELOPMENT

Reflected in the constant capacity for innovation and adaptaion in our product range to the uses and needs of the market.

### **TECHNOLOGY**

Evolution with time and a total command of the latest technology. That's within the ERLO group, we have our own division for the manufacturing of the latest generation of high-performance vertical machining centres.

### **DESIGN**

Thinking of the person at all times, in terms of the efficiency, safety and comfort of the operator. We see design as a strategic competitive tool and apply creative engineering and the most modern computer design techniques in the service of rationalisation, ergonomics and ease of use.

### QUALITY

As objective and means. The axis of all our activity, the basis for our prestige and leadership in the market.

### **PROGRAMME**

Round and brilliant as the columns. Solid and robust as their structure. Ample, sufficient and adjusted to every need ... and budget. No confusion, no wasting of your valuable time. We, the specialists, have already done a great deal of your thinking for you.











Box column drilling-milling machines, geared head

26-27

Maximum drilling capacity in ST-60: Ø35 mm Maximum milling capacity in ST-60: 17 cm³/min Optional equipment for **F Series** 





**Round column drilling machines, combined transmission belt/gear 28-29** Maximum drilling capacity in ST-60: Ø40/50 mm

Optional equipment for **C Series** 



### General extra equipment Accessories

30-35



### **FACTORY SERIES**

**Round column drilling machines: Geared head - Belt transmission 36-45** Maximum drilling capacity in ST-60 Ø 32/35/40/50 mm Optional equipment for **Factory Series** 



### **GANG DRILLING MACHINES**

EK/T/Z/X/A/B/P Series 46-49



### SPECIAL CONSTRUCTIONS

50-51



Round column drills, prismatic column drills

52-59



### **KEYS**

To save time and understand our programme quickly. While the number expresses the direct drilling capacity in steel, the letters stand for:



- S: "small", or bench version
- M: "medium", or bench drill with intermediate worktable
- L: "large", or pillar version

T

Geared transmission

- S: "small", or bench version
- M: "medium", or bench drill with intermediate worktable
- L: "large", or pillar version

Z

Belt transmission

- S: manual feed
- A: automatic feed by mechanical clutch
- B: automatic feed by electromagnetic clutch
- V: mechanical speed variator



Geared transmission

- S: manual feed
- A: automatic feed by mechanical clutch
- B: automatic feed by electromagnetic clutch

A

Geared transmission with automatic feed by mechanical clutch

D

Geared transmission with automatic feed by electromagnetic clutch

C

Mixed transmission belt/geared

- B: automatic feed by electromagnetic clutch
- V: mechanical speed variator
- VE: electronic speed variator

P

Geared transmission (prismatic column drills)

• B: automatic feed by electromagnetic clutch

F

Geared transmission (prismatic column drilling/milling machines)

• B: automatic feed by electromagnetic clutch

# IBERDRILL Drilling Machines

www.erlogroup.es



### **EK SERIES**

your choice for:



**EKS-25** With co-ordinate table

### Multi-purpose use

### **Unequalled robustness**

### **Complete equipment**

Speed range

Easy to run

Low maintenance

Attractive design

Value for money















ø 18 mm ø 25 mm

0,51/1,05 Kw 0,71/1,35 Kw

120 mm ø 100 mm 120 mm ø 100 mm

250 mm



**EKL-25** Standard column drilling machine



**EKS-18** With hidroblock



**EKS-18** With lead screw system

### | STANDARD EQUIPMENT

- Depth scale and adjustable depth stop
- Worklight
- Automatic tool ejector
- Security microswitch on cover
- Thermo-magnetic motor breaker switch
- Emergency STOP push button
- Right-left turn
- Low voltage electric equipment
- Safety drill guard with microswich
- CE mark

### | OPTIONAL EQUIPMENT

PKA Floor cabinet with 2 shelves (only for EKS and EKM models)

**PKB** Floor cabinet with door and drawer (only for EKS and EKM models)

RS Automatic feed reversing system for

**VE** Variable speed by electronic variator

**VE + TAK** Continuous speed by electronic variator with automatic turn reversing system for tapping and digital rpm counter

LBC Depth scale digital read-out system

**RPF** Pitch controlled tapping with braking system by speed inverter

HGP Master guide spindle and nut set

HGP-S Special master guide spindle and nut

**ERB** Coolant system in base

V Hand wheel for fine feed work

MB Security bimanual command

**HB** Hidroblock automatic feed system

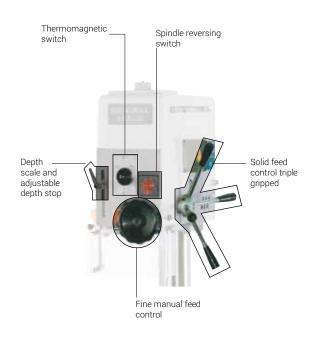
MG Rotating table (only for EKM y EKL

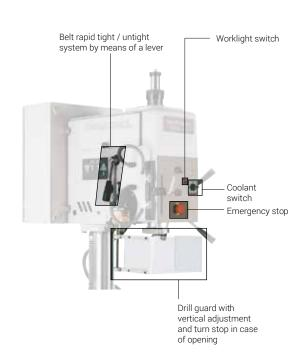
MFM Reversible fix table with vice (only for EKL model)

MCC-100 Co-ordinate table over support (only for EKL model)

### IBERDRILL Orilling Machines

# **EK SERIES**Bench and Column drilling machines





### || CHARACTERISTICS

### EKS-18 EKM-18 EKL-18 EKS-25 EKM-25 EKL-25

Maximum drilling capacity in steel St. 50/60	[ø mm]		18 25					
Maximum tapping capacity in steel St. 50/60	[mm]		M14			M18		
Morse Taper MT	[Nr.]			3	}			
Maximum spindle stroke (drilling depth)	[mm]			12	20			
Main motor power	[HP (Kw)]	0,68	3 - 1,4 (0,51 - 1	,05)	0,9	5 - 1,8 (0,71 - 1	,35)	
Transmission				В	elt			
Number of speeds				1	0			
Speed range with motor at 750/1500 rpm 50 Hz 3Ph. Upon request: Motor at 900/1800 rpm 60 Hz 3Ph.	[rpm]	245 - 4100 295 - 4800						
Feed	[mm]			Mai	nual			
Worktable dimensions (LxW)	[mm]	270 x 270	270	x 300	270 x 270	270	x 300	
Column diameter	[mm]	100						
Distance from spindle centre to column face	[mm]	250						
Net weight	[Kg]	190 230 250 190 230				260		
Gross weight with packing	[Kg]	200	250	315	200	250	325	
Packing dimensions (length x width x height)	[m]	1,36x0,57x0,7	1,84x0,57x0,7	2,10x0,57x0,8	1,36x0,57x0,7	1,84x0,57x0,7	2,10x0,57x0,8	



# T SERIES

your choice for:



### State of the art technology

### Geared machine head

### **Complete equipment**

Speed range

Easy to run















ø 25 mm

8 0,82/1,2 Kw

/ M

120 mr

ø 100 mm

250 mm



With rotating table (MG). With reversible tiltable with vice (MFM).



Co-ordinate table (MCC).



With floor cabinet with 2 shelves (PKA).



With floor cabinet with door and drawer (PKB).

### | STANDARD EQUIPMENT

- Depth scale and adjustable depth stop
- Worklight
- Automatic tool ejector
- Thermo-magnetic motor breaker switch
- Emergency STOP push button
- Right-left turn
- Low voltage electric equipment
- Safety drill guard with microswich
- CE mark

### | OPTIONAL EQUIPMENT

**PKA** Floor cabinet with 2 shelves (only for TS and TM models)

**PKB** Floor cabinet with door and drawer (only for TS and TM models)

RS Automatic feed reversing system for

**VE** Variable speed by electronic variator **VE + TAK** Continuous speed by electronic variator with automatic turn reversing system for tapping and digital rpm counter

**LBC** Depth scale digital read-out system **RPF** Pitch controlled tapping with braking

system by speed inverter

HGP Master guide spindle and nut set

**HGP-S** Special master guide spindle and nut set

**ERB** Coolant system in base

V Hand wheel for fine feed work

MB Security bimanual command

**HB** Hidroblock automatic feed system

MG Rotating table (only for TM and TL models)

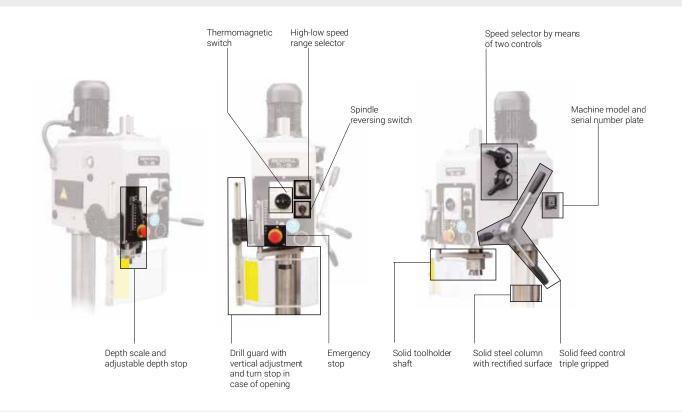
**MFM** Reversible fix table with vice (only for TL model)

**MCC-100** Co-ordinate table over support (only for TL model)

### T SERIES



### Bench and column drilling machines



### || CHARACTERISTICS TS-25 TM-25 TL-25 TSA-25 TMA-25 TLA-25

Maximum drilling capacity in steel St. 50/60	[ø mm]	25							
Maximum drilling capacity in cast iron 200 Brinell	[ø mm]		30						
Maximum tapping capacity in steel St. 50/60	[mm]			М	18				
Maximum tapping capacity in cast iron 200 Brinell	[mm]			М	22				
Morse Taper MT	[Nr.]			3	3				
Maximum spindle stroke (drilling depth)	[mm]			12	20				
Main motor power	[HP (Kw)]			1,1/1,6 (	0,82/1,2)				
Transmission		Gear box							
Number of speeds		8							
Speed range with motor at 1500/3000 rpm 50 Hz 3Ph. Upon request: Motor at 1800/3600 rpm 60 Hz 3Ph.	[mm]	65-3060 78-3672							
Feed			Manual			Automatic			
Worktable dimensions (LxW).	[mm]	270x270	300>	k270	270x270	300	(270		
Column diameter	[mm]	100							
Distance from spindle centre to column face	[mm]	250							
Net weight	[Kg]	200	240	250	200	240	250		
Gross weight with packing	[Kg]	210	260	310	210	260	310		
Packing dimensions (length x width x height)	[m]	1,45x0,6x0,8	2,14x0,6x0,8	2,14x0,6x0,8	1,45x0,6x0,8	2,14x0,6x0,8	2,14x0,6x0,8		



# Z SERIES

your decision for:



### The silence of their belts

**Speed variator** 

### Suitable size and capacity

Easy to run

### Low maintenance

### **Attractive price**

















150 mm ø 125 mm 300 mm



With rotating table plate and tilting support (MGI).



With reversible tiltable with vice (MGM).



With co-ordinate cross table (MCC).

### || STANDARD EQUIPMENT

- Depth scale and adjustable depth stop
- Automatic tool ejector
- Thermomagnetic switch
- Emergency STOP push button
- Spindle reversing switch
- Slow / fast speed selector
- Machined base with coolant tank
- Worklight
- Safety drill guard with microswitch
- CE mark

### | OPTIONAL EQUIPMENT

MGI Rotating table and tilting support

MGM Reversible tiltable with vice

MCC-125 Co-ordinate table over support

RS Automatic feed reversing system for tapping

**HB** Hidroblock automatic feed system

**TAK** Digital rpm counter (only for V models)

**VE** Variable speed by electronic variator

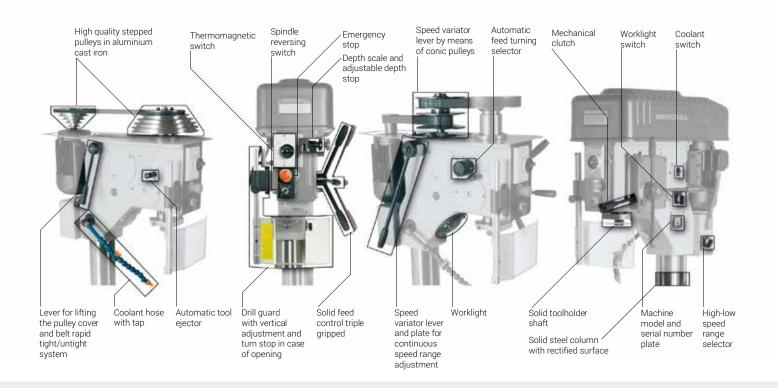
RS+VE Automatic feed reversing system for tapping and Variable speed by electronic variator

SC Column riser (200mm)

LBC Depth scale digital read-out system

### IBERDRILL Drilling Machines

# **Z SERIES**Round Column - Belt transmision



### || CHARACTERISTICS SZ-32 AZ-32V

Maximum drilling capacity in steel St. 50/60	[ø mm]	32		
Maximum drilling capacity in cast iron 200 Brinell	[ø mm]	35		
Maximum tapping capacity in steel St. 50/60	[mm]	M 22		
Maximum tapping capacity in cast iron 200 Brinell	[mm]	М	30	
Morse Taper MT	[Nr.]	3	3	
Maximum spindle stroke (drilling depth)	[mm]	15	50	
Main motor power	[HP (Kw)]	1,20 / 1,80	(0,9 / 1,3)	
Coolant pump motor power	[HP (Kw)]	0,10 (0,07)		
Transmission		Belt drive	Belt drive	
Number of speeds		10	Continuous	
Speed range with motor at 750/1500 rpm 50 Hz Tri. Upon request: Motor at 900/1800 rpm 60 Hz Tri.	[rpm]	145-220-290-345 440-540-690-860- 1080-1720	80-1170	
Feed		Manual	Automatic	
Nr. of automatic feeds		-	2	
Automatic feed range	[mm/rev]	-	0,1-0,2	
Worktable dimensions (LxW).	[mm]	400x420		
Column diameter	[mm]	125		
Distance from spindle centre to column face	[mm]	300		
Net weight	[Kg]	260	290	
Gross weight with packing	[Kg]	310	340	
Packing dimensions (length x width x height)	[m]	2,3x0	6x1,1	



# **Z SERIES** your decision for:



### Innovative design

### **Smooth & Silent**

### **Electronic speed variator**

### Digital rpm counter

# Automatic feed reversing for tapping

### Easy to run

### Low maintenance















ø 34 mm ø 40 mm

Kw 2 Kw

1T 4 1T 4

150 mm ø 125 mm 180 mm ø 150 mm

300 mm 350 mm



With rotating table plate and tilting support (MGI).



With reversible tiltable with vice (MGM).



With co-ordinate cross table (MCC).

### || STANDARD EQUIPMENT

- Electronic speed inverter
- Speed setting potentiometer
- Digital rpm counter
- RS Automatic feed reversing system for tapping
- Depth scale and adjustable depth stop
- Automatic tool ejector
- Emergency STOP push button
- Rightwards turn push-button
- Leftwards turn push-button
- Electric equipment integrated on machine's head
- Machined base with coolant tank
- Worklight
- Safety drill guard with microswitch
- Fixed table only for 34 model
- Rotating and tilting table only for 40 model
- CE Mark

### || OPTIONAL EQUIPMENT

MGI Rotating table and tilting support (only for 34 models)

MGM Reversible tiltable with vice (only for 34 models)

MCC-125 Co-ordinate table over support X=380 Y=200mm (only for 34 models)

MCC-150 Co-ordinate table over support X=500 Y=300mm (only for 40 models)

**ACNL** Pneumatic counterbalance with rapid approach and retract (only for BZ models)

CI Integral drilling cycle with encoder (only for BZ models)

**HB** Hidroblock automatic feed system

UC Union, dragging cone and assembly for multi-spindle head

GM Multi-spindle head guide rod

SC Column riser (200 mm)

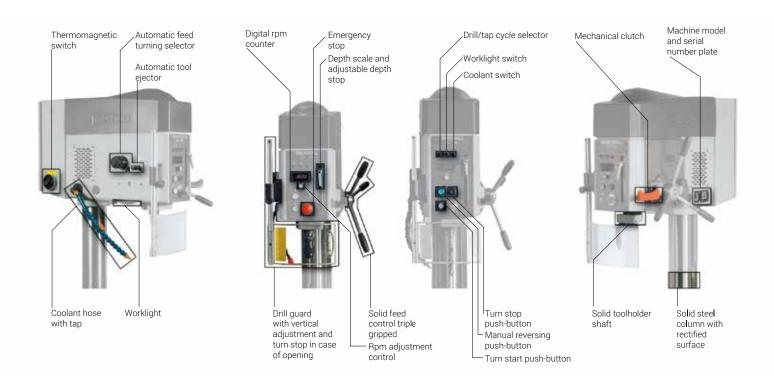
**CN** Pneumatic counterbalance

LBC Depth scale digital read-out system

**CM** Auxiliary commanding box (Start-stop & Emergency stop) **MB** Security bimanual command (only for BZ model)

### IBERDRILL Prilling Machines

# **Z SERIES**Round Column - Belt transmision



CHARACTERISTICS		<b>SZ-34</b>	AZ-34	<b>BZ-34</b>	<b>SZ-40</b>	<b>AZ-40</b>	<b>BZ-40</b>
Maximum drilling capacity in steel St. 50/60	[ø mm]	34			40		
Maximum drilling capacity in cast iron 200 Brinell	[ø mm]		40			45	
Maximum tapping capacity in steel St. 50/60	[mm]		M 27			M 33	
Maximum tapping capacity in cast iron 200 Brinell	[mm]		M 33			M 39	
Morse Taper MT	[Nr.]				1		
Maximum spindle stroke (drilling depth)	[mm]		150			180	
Main motor power	[HP (Kw)]		4 (3)			5,5 (4,12)	
Coolant pump motor power	[HP (Kw)]			0,10	(0,07)		
Transmission				В	elt		
Number of speeds				Conti	nuous		
Speed variator type				Elect	ronic		
Speed range with motor at 1500 rpm 50 Hz 3Ph. Upon request: Motor at 1800 rpm 60 Hz 3Ph. (118-2360 rpm)	[rpm]			100-	2000		
Feed		Manual	Auto	matic	Manual	Manual Automatic	
Nr. of automatic feeds		-	;	3	- 3		3
Automatic feed range	[mm/rev]	-	0,1-0	,2-0,3	-	0,1-0	,2-0,3
Worktable dimensions (LxW).	[mm]	400x420 480x480					
Column diameter	[mm]	125 150					
Distance from spindle centre to column face	[mm]	300 350					
Net weight	[Kg]	345	360	370	445	460	470
Gross weight with packing	[Kg]	395	410	420	495	510	520
Packing dimensions (length x width x height)	[m]			2,3x0	,6x1,1		



# X SERIES

your decision for:

### Proven success

### Optimum mechanical system

### Suitable size and capacity

Easy to run

Long life

### **Optimum value for money**















1.1 Kw

MT 4

150 mm

ø 125 mm



With rotating table plate and tilting support (MGI).



With reversible tiltable with vice (MGM).



With co-ordinate cross table (MCC).

### | STANDARD EQUIPMENT

- Hardened and ground high quality steel gears
- Speed plate and selecting levers on head
- Depth scale and adjustable depth stop
- Thermomagnetic switch
- Emergency STOP push button
- Spindle reversing switch
- Machined base with coolant tank
- Worklight
- Fixed table
- Safety drill guard with microswitch
- CE mark

### | OPTIONAL EQUIPMENT

**VE** Continuous speed by electronic variator **VE+TAK** Continuous speed by electronic

variator digital rpm counter

MGI Rotating table and tilting support

MGM Reversible tiltable with vice

MCC-125 Co-ordinate table over support

RS Automatic feed reversing system for

**RPF** Pitch controlled tapping with braking system by speed inverter

**RPF+TAK** Pitch controlled tapping with braking system by speed inverter and digital rpm counter

**HGP** Master guide spindle and nut set HGP-S Special master guide spindle and nut set

**HB** Hidroblock automatic feed system

**ACNL** Pneumatic counterbalance with rapid approach and retract (only BX models)

CI Integral drilling cycle with encoder (only BX models)

**CI+RPF** Integral drilling cycle with encoder and pitch controlled tapping with braking system by speed inverter

UC Union, dragging cone and assembly for multi-spindle head

GM Multi-spindle head guide rod

**CN** Pneumatic counterbalance

SC Column riser (200 mm)

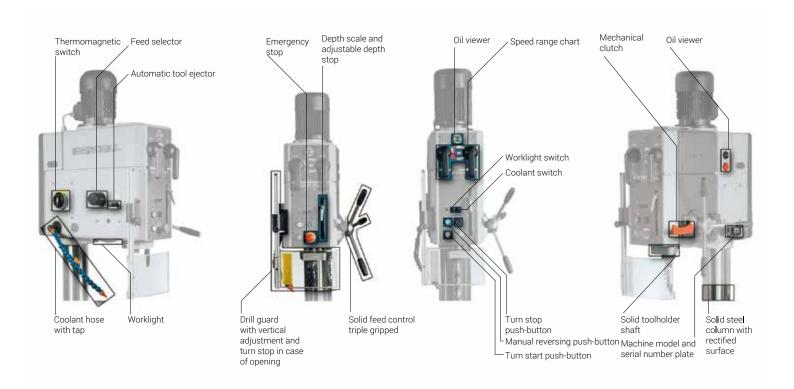
CM Auxiliary commanding box (Start-stop & Emergency stop)

LBC Depth scale digital read-out system

MB Security bimanual command (only BX models)

### IBERDRILL Prilling Machines

# **X SERIES**Round Column - Gear transmision



CHARACTERISTICS		SX-32	AX-32	BX-32		
Maximum drilling capacity in steel St. 50/60	[ø mm]	32				
Maximum drilling capacity in cast iron 200 Brinell	[ø mm]		35			
Maximum tapping capacity in steel St. 50/60	[mm]		M 22			
Maximum tapping capacity in cast iron 200 Brinell	[mm]		M 27			
Morse Taper MT	[Nr.]		4			
Maximum spindle stroke (drilling depth)	[mm]		150			
Main motor power	[HP (Kw)]		1,5 (1,1)			
Coolant pump motor power	[HP (Kw)]		0,10 (0,07)			
Transmission			Gear box			
Number of speeds			9			
Speed range with motor at 1500 rpm 50 Hz 3Ph. Upon request: Motor at 1800 rpm 60 Hz 3Ph. (125-1740 rpm)	[rpm]	132-194-277-319-466-666-883-1296-1852				
Feed		Manual	Automatic	Automatic		
Nr. of automatic feeds		-	;	3		
Automatic feed range	[mm/rev]	-	0,1-0	,2-0,3		
Worktable dimensions (LxW).	[mm]	400x420				
Column diameter	[mm]	125				
Distance from spindle centre to column face	[mm]		300			
Net weight	[Kg]	385 400		410		
Gross weight with packing	[Kg]	435	450	460		
Packing dimensions (length x width x height)	[m]	2,3x0	.6x1,1	2,34x0,61x1,16		



# X SERIES your decision for:



### Innovation design

### Variety of alternatives

### Suitable size and capacity

Easy to run

Long life

### **Mechanical reliability**















ø 34 mm ø 40 mm

7 3

1,5 K 2,2 K

5 Kw 2 Kw

MT 4 MT 4

150 mm ø 125 mm 180 mm ø 150 mm

300 mm 350 mm



With rotating table plate and tilting support (MGI).



With reversible tiltable with vice (MGM).



With co-ordinate cross table (MCC).

### **|| STANDARD EQUIPMENT**

- Hardened and ground high quality steel gears
- Speed plate and selecting levers on head front.
- Depth scale and adjustable depth stop
- Automatic tool ejector
- Emergency STOP push button
- Spindle reversing switch
- Electric equipment integrated on machine's head
- Machined base with coolant tank
- Worklight
- MF: Fixed table for model 34
- MGI: Rotating and tilting table for model 40
- Safety drill guard with microswitch
- CE mark

### || OPTIONAL EQUIPMENT

MGI Rotating table and tilting support (only for 34 models)

MGM Reversible tiltable with vice (only for X-34 model)

MCC Co-ordinate table over support

**RS** Automatic feed reversing system for tapping

RPF Pitch controlled tapping with braking system by speed inverter

HGP-S Special master guide spindle and nut set

**ACNL** Pneumatic counterbalance with rapid

approach and retract (only for BX models)

CI Integral drilling cycle with encoder (only for BX models)

**HB** Hidroblock automatic feed system

UC Union, dragging cone and assembly for multi-spindle head

GM Multi-spindle head guide rod

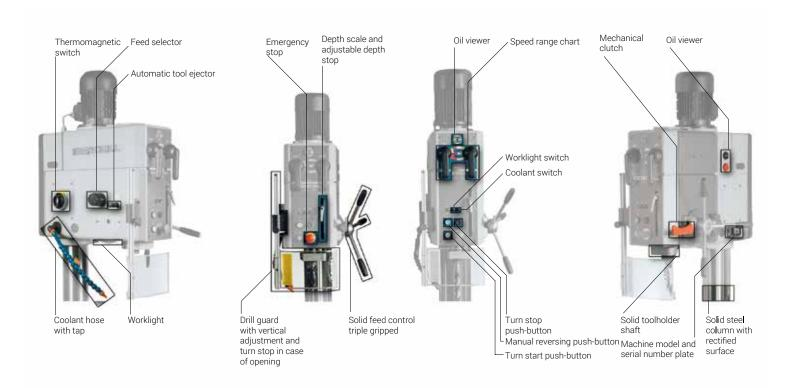
PM START/STOP/EMERGENCY control extensión (only for BX models)

SC Column riser (200 mm)

# X SERIES







CHARACTERISTICS		SX-34	AX-34	BX-34	SX-40	AX-40	BX-40
Maximum drilling capacity in steel St. 50/60	[ø mm]	34			40		
Maximum drilling capacity in cast iron 200 Brinell	[ø mm]		40			45	
Maximum tapping capacity in steel St. 50/60	[mm]		M 27			M 33	
Maximum tapping capacity in cast iron 200 Brinell	[mm]		M 33			M 39	
Morse Taper MT	[Nr.]			2	1		
Maximum spindle stroke (drilling depth)	[mm]		150			180	
Main motor power	[HP (Kw)]		2 (1,5)			3 (2,2)	
Coolant pump motor power	[HP (Kw)]			0,10	(0,07)		
Transmission				Gea	r box		
Number of speeds					9		
Speed range with motor at 1500 rpm 50 Hz 3Ph. Upon request: Motor at 1800 rpm 60 Hz 3Ph. (160-2220 rpm)	[rpm]	132-194-277-319-466-666-883-1296-1852					
Feed		Manual	Auto	matic	Manual	Auto	matic
Nr. of automatic feeds		-	;	3	-	;	3
Automatic feed range	[mm/rev]	-	0,1-0	,2-0,3	- 0,1-0,2-0,3		,2-0,3
Worktable dimensions (LxW).	[mm]	400x420 480x480					
Column diameter	[mm]	125 150					
Distance from spindle centre to column face	[mm]	300 350					
Net weight	[Kg]	385	400	410	475	490	500
Gross weight with packing	[Kg]	435	450	460	525	540	550
Packing dimensions (length x width x height)	[m]			2,3x0	,6x1,1		



### A SERIES your choice for:



### Mechanical reliability Size and ergonomics Industrial use **Real capacity** Variety of sizes

**Full equipment** 

Long life

### Lasting value















200 mm ø 175 mm 230 mm ø 200 mm



With rotating table plate and tilting support (MGI).

### | STANDARD EQUIPMENT

- Hardened and ground high quality steel gears
- Speed plate and selecting levers on head front
- Gear box lubrication by automatic pump
- Machined base with coolant tank
- Worklight
- Rotating table plate
- Automatic feed and cut-off by mechanical clutch
- Front hand wheel for fine feed work
- MGI Rotating and tilting table
- Depth scale and adjustable depth stop
- Automatic tool ejector
- Electric equipment integrated on machine's head
- Emergency STOP push button
- Spindle reversing switch
- Safety drill guard with microswitch
- CE mark

### **|| OPTIONAL EQUIPMENT**

RS Automatic feed reversing system for tapping

RPF Pitch controlled tapping with braking system by speed inverter

RPF+TAK Pitch controlled tapping with braking system by speed

inverter and digital rpm counter

HGP Master guide spindle and nut set

HGP-S Special master guide spindle and nut set

**HB** Hidroblock automatic feed system

AR 50% lowered feed rate range

**CN** Pneumatic counterbalance

UC Union, dragging cone and assembly for multi-spindle

GM Multi-spindle head guide rod

SC Column riser (200 mm)

VE Variable speed by electronic variator

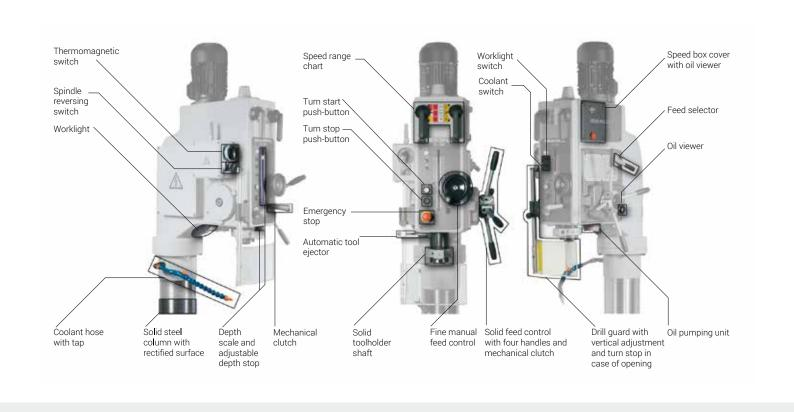
VE+TAK Continuous speed by electronic variator with automatic turn reversing system for tapping and digital rpm counter

LBC Depth scale digital read-out system

### A SERIES

### Round column - Gear Transmision





CHARACTERISTICS		A-40	A-50	
Maximum drilling capacity in steel St. 50/60	[ø mm]	40	50	
Maximum drilling capacity in cast iron 200 Brinell	[ø mm]	50	60	
Maximum tapping capacity in steel St. 50/60	[mm]	M 33	M 36	
Maximum tapping capacity in cast iron 200 Brinell	[mm]	M 40	M 42	
Morse Taper MT	[Nr.]	2	1	
Maximum spindle stroke (drilling depth)	[mm]	200	230	
Main motor power	[HP (Kw)]	3 (2,2)	4 (3)	
Coolant pump motor power	[HP (Kw)]	0,10 (0,07)		
Transmission		Gear box		
Number of speeds		9		
Speed range with motor at 1500 rpm 50 Hz 3Ph. Upon request: Motor at 1800 rpm 60 Hz 3Ph.(125-1740 rpm)	[rpm]	61-85-123 191-269-390 574-806-1169	54-75-109 169-237-344 507-712-1032	
Feed		Automatic by m	echanical clutch	
Nr. of automatic feeds		4	1	
Automatic feed range	[mm/rev]	0,1-0,2-	-0,3-0,4	
Worktable dimensions (LxW).	[mm]	550>	<b>&lt;</b> 550	
Column diameter	[mm]	175	200	
Distance from spindle centre to column face	[mm]	360	400	
Net weight	[Kg]	610	710	
Gross weight with packing	[Kg]	695	795	
Packing dimensions (length x width x height)	[m]	2,5x0,6x1,2	2,6x0,6x1,2	



### **B SERIES**

your choice for:



# Easy to run Mechanical reliability Technology Size and ergonomics Industrial use True capacity Variety of sizes Full equipment Long life Lasting value



With rotating table plate and tilting support (MGI)

### ø 40 mm 200 mm ø 175 mm M 36 M 42 MT 4 MT 5 ø 50 mm 230 mm ø 200 mm 400 mm ø 60 mm 4 Kw 260 mm ø 220 mm 420 mm ø 220 mm 420 mm

### | STANDARD EQUIPMENT

- Hardened and group high quality steel gears
- Speed plate and selecting levers on head
- Gear box lubrication by automatic pumps
- Machine base with coolant tank and pump
- Worklight
- MGI Rotating and tilting table
- Automatic feed and cut-off by electromagnetic clutch
- Front hand wheel for fine feed work
- Depth scale and adjustable depth stop
- Automatic tool ejector
- Electric equipment integrated on machine's head
- Emergency STOP push button
- Spindle reversing switch
- Safety drill guard with microswitch
- CE mark

### | OPTIONAL EQUIPMENT

**RS** Automatic feed reversing system for tapping

**RPF** Pitch controlled tapping with braking system by speed inverter

**RPF+TAK** Pitch controlled tapping with braking system by speed inverter and digital rpm counter

**HGP** Master guide spindle and nut set **HGP-S** Special master guide spindle and nut set

**ACNL** Pneumatic counterbalance with rapid approach and retract

CI Integral drilling cycle with encoder CI+RPF Integral drilling cycle with encoder

and pitch controlled tapping with braking system by speed inverter

AR 50% lowered feed rate range

**CN** Pneumatic counterbalance

**UC** Union, dragging cone and assembly for multi-spindle head

**GM** Multi-spindle head guide rod

PM START/STOP/EMERGENCY control extensión

SC Column riser (200 mm)

**VE** Variable speed by electronic variator

**VE+TAK** Continuous speed by electronic variator with automatic turn reversing system for tapping and digital rpm counter

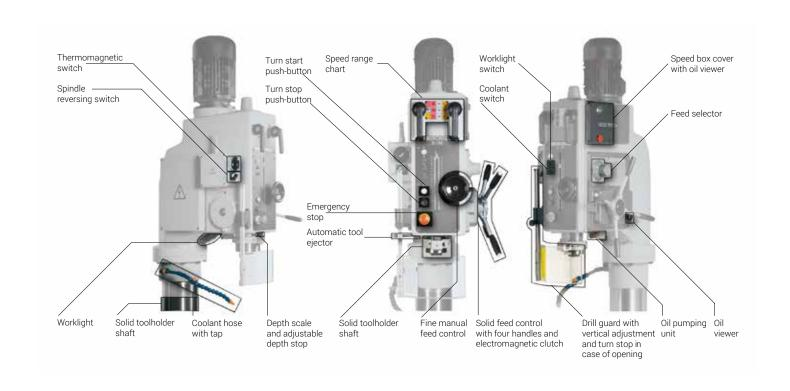
LBC Depth scale digital read-out system

MB Security bimanual command

### IBERDRILL Drilling Machines

### **B SERIES**

### Round column - Gear transmision



CHARACTERISTICS		B-40	B-50	B-60	B-70	
Maximum drilling capacity in steel St. 50/60	[ø mm]	40	50	60	70	
Maximum drilling capacity in cast iron 200 Brinell	[ø mm]	50	60	70	80	
Maximum tapping capacity in steel St. 50/60	[mm]	M 33	M 36	M 42	M 50	
Maximum tapping capacity in cast iron 200 Brinell	[mm]	M 40	M 42	M 50	M 60	
Morse Taper MT	[Nr.]		4	Ę	5	
Maximum spindle stroke (drilling depth)	[mm]	200	230	260	260	
Main motor power	[HP (Kw)]	3 (2,2)	4 (3)	5,5 (4)	7,5 (5,5)	
Coolant pump motor power	[HP (Kw)]	0,10	(0,07)	0,12 (	(0,09)	
Transmission			Gea	r box		
Number of speeds		Ġ	9	12		
Speed range with motor at 1500 rpm 50 Hz 3Ph. Upon request: Motor at 1800 rpm 60 Hz 3Ph.	[rpm]	61-85-123 191-269-390 574-806-1169	54-75-109 169-237-344 507-712-1032	64-80-106-138 199-248-328-429 561-701-926-1210	51-64-84-110 158-198-262-342 447-559-738-966	
Feed			Automatic by elec	tromagnetic clutch		
Nr. of automatic feeds		4		6		
Automatic feed range	[mm/rev]	0,1-0,2-0,3-0,4		0,1-0,2-0,3-0,4-0,5-0,6	5	
Worktable dimensions (LxW).	[mm]	550:	550x550 600x600		(600	
Column diameter	[mm]	175	175 200 220		20	
Distance from spindle centre to column face	[mm]	360 400		42	20	
Net weight	[Kg]	610	720	820	840	
Gross weight with packing	[Kg]	695	805	920	940	
Packing dimensions (length x width x height)	[m]	2,5x0,6x1,2	2,6x0,6x1,2	2,7x0	,7x1,2	



### P SERIES

### your purchase for:



# Power Precision Productivity Mechanical reliability Technology industrial use True capacity Variety of sizes Complete equipment Long life Lasting value













| STANDARD EQUIPMENT

- Adjusting of the vertical position of motorreductor the head by geared-motor.
- Hardened and ground high quality steel gears
- Gear box lubrication by automatic pump
- Automatic guide greasing by manual pump
- Coolant tank and pump in machine base
- Worklight
- Fixed worktable
- Automatic feed and cut-off by electromagnetic clutch
- Front hand wheel for fine feed work
- Depth scale and adjustable depth stop.
- Automatic tool ejector
- Electric equipment integrated on machine's head.
- Rightwards turn push button
- Leftwards turn push button
- Safety drill guard with microswitch
- CE mark

### || OPTIONAL EQUIPMENT

RPF Pitch controlled tapping with braking

system by speed inverter

**HGP** Master guide spindle and nut set

HGP-S Special master guide spindle and nut set

**ACNL** Pneumatic counterbalance with rapid approach and retract

**ACNL-2** Pneumatic counterbalance with rapid approach and retract (2 cylinder)

CI Integral drilling cycle with encoder

CI+RPF Integral drilling cycle with encoder and pitch controlled

tapping with braking system by speed inverter

**CN** Pneumatic counterbalance

UC Union, dragging cone and assembly for multi-spindle head

**GM** Multi-spindle head guide rod

GM2 Multi-spindle head guide rod (with 2 axis)

PM START/STOP/EMERGENCY control extensión

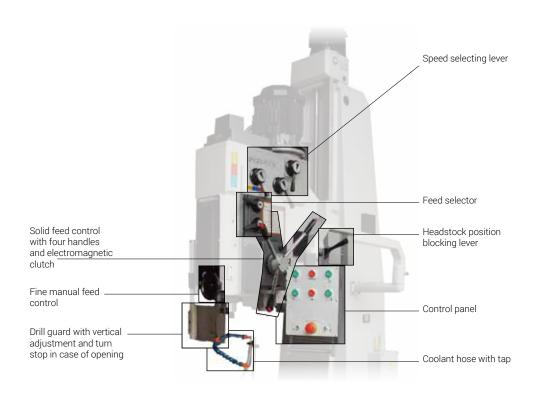
**RFCM** Coolant hose for multispindle head

ISO-40 ISO-40 spindle (only 50 models)

ISO-50 ISO-50 spindle (only 70 models)

### IBERDRILL Prilling Machines

# **P SERIES**Prismatic column - Gear transmision



### || CHARACTERISTICS EBP-50 EBP-70

Maximum drilling capacity in steel St. 50/60	[ø mm]	50	70		
Maximum tapping capacity in steel St. 50/60	[mm]	M 45	M 70		
Morse Taper MT	[Nr.]	4	5		
ISO taper (upon request)	[Nr.]	40	50		
Maximum spindle stroke (drilling depth)	[mm]	240	300		
Main motor power	[HP (Kw)]	5,5 (4)	10 (7,3)		
Coolant pump motor power	[HP (Kw)]	0,12	(0,09)		
Rise and falling head geared-motor power	[HP (Kw)]	1,5 (1,1)			
Transmission		Gear box			
Number of speeds		9	12		
Speed range with motor at 1500 rpm 50 Hz 3Ph. Upon request:	[rpm]	de 68 a 1270	de 35 a 1238		
Motor at 1800 rpm 60 Hz 3Ph.		de 82 a 1524	de 48 a 1486		
Feed		Automatic by elec	tromagnetic clutch		
Nr. of automatic feeds		4	6		
Automatic feed range	[mm/rev]	0,1-0,2-0,3-0,4	0,05-0,10-0,15-0,20-0,35-0,50		
Worktable dimensions (LxW).	[mm]	800x600	1040x600		
Distance from spindle centre to column face	[mm]	460	630		
Net weight	[Kg]	1350	2120		
Gross weight with packing	[Kg]	1850	3000		
Packing dimensions (length x width x height)	[m]	2,58x0,98x1,7	3,11x1,42x1,95		







# Mechanical skill Creativity Multifunctional use Precision Ample cross table Complete equipment Reliability















ø 35 mn

45 cm<sup>3</sup>

M30 0,9/1,5 Kw

<w

200 mm

n 383 r

### || STANDARD EQUIPMENT

- Adjusting of the vertical position of the head by geared-motor
- 45° tilting head on both sides of the central axis
- Hardened and ground high quality steel gears
- Gear box lubrication by automatic pump
- Automatic guide greasing by manual pump
- High/low speed range selector
- Coolant tank and pump in machine base
- Worklight
- Co-ordinate cross table
- Automatic feed and cut-off by electromagnetic clutch
- Front hand wheel for fine feed work
- Depth scale and adjustable depth stop
- Automatic tool ejector
- Electric equipment integrated on machine's head
- Emergency STOP push button
- Spindle reversing switch
- Safety drill guard with microswitch
- CE mark

### || OPTIONAL EQUIPMENT

RS Automatic feed reversing system for tapping

RPF Pitch controlled tapping with braking system by speed inverter

**HGP** Master guide spindle and nut set

HGP-S Special master guide spindle and nut set

ISO-30 ISO-30 spindle

ISO-40 ISO-40 spindle

**SC** Column riser

ENG X Motorized geared box feed system in X axis

ENG Y Motorized geared box feed system in Y axis

**LDG-1** Digital read-out system for table axis (X) (Available also for 2 and 3 axis)

MB Security bimanual command

**LBC** Depth scale digital read-out system

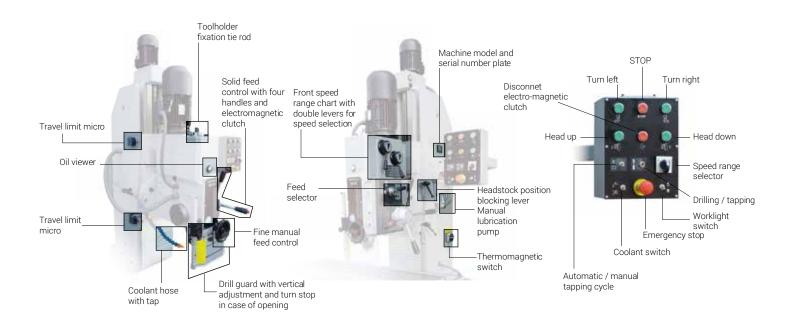
**SC** Column riser

PPZ Set of collet holder, collets, key, nut and box

### IBERDRILL Drilling Machines

### F SERIES

### Drilling/Milling machine/Prismatic Column/ Gear transmision



### || CHARACTERISTICS

### **EBF-35**

Maximum drilling capacity in steel St. 50/60	[ø mm]	35
Maximum milling capacity in steel St. 50/60	[cm³/min]	55
Maximum tapping capacity in steel St. 50/60	[mm]	M 35
ISO taper (upon request)	[Nr.]	30
Morse Taper MT	[Nr.]	4
Maximum spindle stroke (drilling depth)	[mm]	180
Main motor power	[HP (Kw)]	1,2 / 2 (0,9/1,5)
Transmission		Gear box
Number of speeds		16
Speed range with motor at 1500/3000 rpm 50 Hz 3Ph.		94-2225
Upon request:	[rpm]	
Motor at 1800/3600 rpm 60 Hz 3Ph. (125-2850 rpm)		113-2670
Feed		Automatic by electromagnetic clutch
Nr. of automatic feeds		3
Automatic feed range	[mm/rev]	0,1 - 0,18 - 0,24
Worktable dimensions (LxW).	[mm]	360 x 1220
Longitudinal movement of the table (X)	[mm]	700
Cross movement of the table (Y)	[mm]	360
Distance from spindle centre to column face	[mm]	390
Net weight	[Kg]	910
Gross weight with packing	[Kg]	1400
Packing dimensions (length x width x height)	[m]	1,68 x 1,68 x 2,52



### C SERIES your choice for:



### Continuous speed range

### Digital display of revolutions

### Spindle reverse for tapping

Easy to run

State of the art technology

Industrial use

**Full equipment** 













200 mm ø 175 mm



| STANDARD EQUIPMENT

- Wide continuous speed range in 3 steps
- Speed plate and selecting levers on head front
- Mechanical speed variator in "V" model
- Electronic speed variator in "VE" model
- Digital rpm counter in front plate
- Gear box lubrication by automatic pump
- Machine base with coolant tank and pump for tapping
- Worklight
- MGI Rotating and tilting table
- Automatic feed and cut-off by electromagnetic clutch
- Front hand wheel for fine feed work
- Depth scale and adjustable depth stop
- Automatic feed reversing system for tapping
- Automatic tool ejector
- Electric equipment integrated on machine's head.
- Emergency STOP push button
- Spindle reversing switch
- Safety drill guard with microswitch
- CE mark

### || OPTIONAL EQUIPMENT

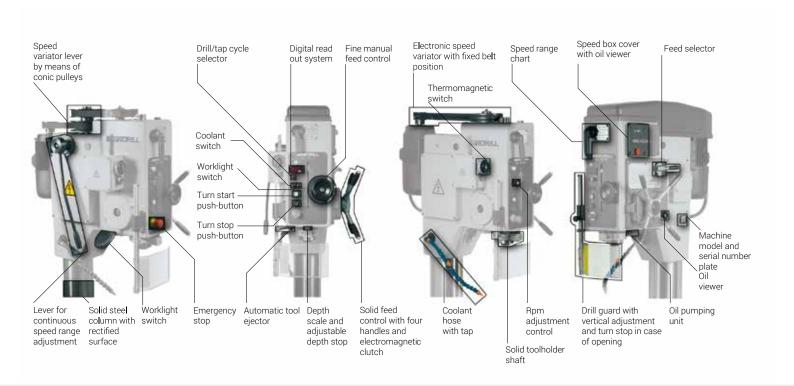
AR 50% lowered feed rate range

LBC Depth scale digital read-out system

### IBERDRILL Drilling Machines

### C SERIES

### Prismatic Column - Gear transmision



CHARACTERISTICS		BC-40 V	BC-40 VE	BC-50 V	BC-50 VE		
Maximum drilling capacity in steel St. 50/60	[ø mm]	4(	)	50			
Maximum drilling capacity in cast iron 200 Brinell	[ø mm]	50	)	6	0		
Maximum tapping capacity in steel St. 50/60	[mm]	M:	36	М	42		
Maximum tapping capacity in cast iron 200 Brinell	[mm]	M	42	М	50		
Morse Taper MT	[Nr.]	4		4	1		
Maximum spindle stroke (drilling depth)	[mm]	20	0	20	00		
Main motor power	[HP (Kw)]	4 (	3)	5,5	(4)		
Coolant pump motor power	[HP (Kw)]		0,10	(0,07)			
Transmission			Belt ,	/ Gear			
Number of speeds			Conti	nuous			
Speed variator type		Mechanical	Electronic	Mechanical	Electronic		
Speed range with motor at 1500 rpm 50 Hz 3Ph. Speed range selection in 3 steps Upon request motor at 1800 rpm 60 Hz 3Ph.	[rpm]	60 a 200 200 a 600 600 a 1500	30 a 230 90 a 730 190 a 1500	60 a 200 200 a 600 600 a 1500	30 a 230 90 a 730 190 a 1500		
Feed		ı	Automatic by elec	tromagnetic clutch			
Number of automatic feeds				4			
Automatic feed range	[mm/rev]		0,1-0,2	!-0,3-0,4			
Worktable dimensions (LxW).	[mm]	550x550					
Column diameter	[mm]	175					
Distance from spindle centre to column face	[mm]	360					
Net weight	[Kg]	66	0	76	50		
Gross weight with packing	[Kg]	75	0	85	50		
Packing dimensions (length x width x height)	[m]	2,2x0,	7x1,2	2,2x0	7x1,3		



# **EQUIPMENT**

### CABINETS / BASES / CONTAINERS / LIGHT



PKA

Floor cabinet with 2 shelves. Available for **EK/T** series.



PKB

Floor cabinet with door and drawer. Available for **EK/T** series.



ERC

Coolant system (independent container).
Available for **EK/T** series.

### **TABLES INCLUDING SUPPORTS**



MF

Fixed table.
Standard for **EK/T/Z/X(32-34)** series.

### MG

Rotating table plate.
Optional for **EKL/TL** model.

### MGI

Rotating table plate and tilting support.

Available for **Z/X/A/B/C** series.

MFM

Reversible tiltable with vice. Available for **EK/T** series.

### **CROSS TABLES**



### MB1

Cross table. X = 220 mm. Y = 140 mm.

Table net weight = 25 kg. Available for **EK/T** series.



### MB2

Cross table.

X = 280 mm.

Y = 180 mm.

Table net weight = 40 kg. Available for **Z/X** series.



### MB3

Cross table.

X = 400 mm.

Y = 180 mm.

Table net weight = 52 kg.
Available for Z/X(32-34) series.



### MB4

Cross table.

X = 500 mm.

Y = 250 mm.

Table net weight = 93 kg.
Available Z/X/A/B/C series.





### ERB

"T" slotted machine base with coolant pump.
Standard for **Z/X/A/B/C** series.



### P۷

Safety drill guard against chips with a micro-switch.

Standard in all series.



### EL

Worklight.

Standard in all series



### MGM

Reversible rotating tiltable with vice.

Available for **Z/X (32/34)** series.

### MCC-100

Cross table over support.
Optional for **EK/T** series.

### MCC-125

Cross table over support.

Available for **Z/X** (32/34) series.

### MCC-150

Cross table over support.

Available for **Z/X (40)** series.



### MB5

Cross table.

X = 700 mm.

Y = 250 mm.

Table net weight = 150 kg.

Available for  $\mathbf{Z}/\mathbf{X}(\mathbf{40})/\mathbf{A}/\mathbf{B}/\mathbf{C}$  series.



### **EQUIPMENT**

### SPEED CONTROL / MEASURE / TAPPING



۷E

Standard for **Z(34-40)**, **BC-40VE** and **BC-50VE**.

Available for other models upon request.



### TAK

Digital rpm counter.
Standard for **Z (34-40)** and **C** serie.
Available for other models upon request.



### LBC

Depth scale read-out system. Available for all series.



### LDG

Digital read-out system for the table.

### SPEED CONTROL / MEASURE / TAPPING



### CN

Pneumatic counterbalance for spindle return (recommended with multi-spindle head applications). Available for **X/A/B/P** series.



### ACNL

Automatic drilling cycle with rapid approach, working feed and rapid retract.

Available for **B** models on **Z/X/B/P** series.



### CI

Integral drilling cycle with encoder (recommended for tube and profile drilling, deep drilling operations, etc.).

Available for **B** models on **Z/X/B/P** 



### ΗВ

Hydro-pneumatic power feed unit. Available for **EK/T/Z/X** series (only for manual feed models).

### STANDARD ASSEMBLY FOR JOBS USING MULTI-SPINDLE HEADS

### Accessories and functions

### ACNL

Automatic drilling cycle with rapid appproach, working feed and rapid retract, with additional pneumatic counterweight function for the multi-spindle head.

### HC

Union, dragging cone and assembly of the multi-spindle head.

### СМ

Multi-spindle head with fixed or adjustable (see picture) spindles.

### GM

Multi-spindle head guide rod.

### PΜ

START/STOP and emergency STOP control extensión.

### SC

Column riser of 200 mm for greater distance between spindle nose and worktable.





RS
Automatic feed reversing for tapping.
Standard for **Z(34-40)** y **C** serie.
Available for all series.



Automatic tapping cycle by lead screw system with brake motor for spindle reverse.

Available for X/A/B/P series.



**HGP**Master guide spindle and nut set.
Available for **X/A/B/P** series.




**CM**Multi-spindle drilling heads with fixed or adjustable spindles.
Available for all series.



AR
50% lowered feed rate range.
Available for A/B/C series.



**MQL**Microlubrification system.
Available for all series.





### **EQUIPMENT**

### STANDARD VICES









### SL-116

Vise with fixed base (Light Series). Maximum opening: 116 mm Jaw width: 105 mm Jaw height: 31,5 mm Net weight: 8,5 kg. Available for **EK/T/Z/X/A/B/C** series.

### SL-160

Vise with fixed base (Light Series). Maximum opening: 160 mm Jaw width: 125 mm Jaw height: 41,5 mm Net weight: 4,7 kg. Available for **EK/T/Z/X/A/B/C** series.

### FL-116

Vise with fixed base.

Maximum opening: 116 mm.

Jaw width: 100 mm.

Jaw height: 31,5 mm.

Net weight: 9 Kg.

Available for Z/X/A/B/C series.

### FL-157

Vise with fixed base.

Maximum opening: 157 mm.

Jaw width: 125 mm.

Jaw height: 41,5 mm.

Net weight: 15 Kg.

Available for Z/X/A/B/C series.

### RAPID CLOSE AND SELF-CENTERING VICES



### FR-80

Opening-cam rapid close vice. Maximum opening: 80 mm. Jaw width: 80 mm. Jaw height: 20 mm. Net weight: 6 Kg. Available for all series.



### FR-125

Opening-cam rapid close vice. Maximum opening: 125 mm. Jaw width: 125 mm. Jaw height: 30 mm. Net weight: 23 Kg. Available for all series.



### FK-103

Self-centering vice.

Maximum opening: 103 mm.

Jaw width: 103 mm.

Jaw height: 20 mm.

Net weight: 12 Kg.

Available for all series.

### CHUCKS, FOOT PEDALS...



### ΡL

Manual jaw chuck.

Available for all series.



### PΝ

Pneumatic jaw chucks. Available for all series.



### PST

Cycle or spindle turn START foot pedal.

### PSR

Spindle turn reverse foot pedal (for tapping)
Available for all series.



### PEM

Emergency STOP foot pedal. Available for all series.





### FS-150

Vise with fixed base (Heavy Series). Maximum opening: 150 mm. Jaw width: 150 mm. Jaw height: 44 mm.

Net weight: 28 Kg.

Available for **A/B/C/P/F** series.



### FG-150

Vise with swiveling base (Heavy Series).

Maximum opening: 150 mm.

Jaw width: 150 mm. Jaw height: 44 mm. Net weight: 37 Kg.

Available for A/B/C/P/F series.

### **TOOL HOLDERS**



### DRILL-CHUCKS

Self-centering drill-chuck from dia. 3 to dia.16 Morse taper 3 & 4. Available for all series.



### **TAPHOLDER**

Morse taper, tapholder and tapping collets.



### REDUCING SLEEVES

Self-centering drill-chuck from dia.1 to 16 Morse taper 3-4 & 5. Available for all series.



### ISO 40

Spindle with quick change nut. Available for **EBP-50** models.

### ISO 50

Spindle with quick change nut. Available for **EBP-70** models.



### **PMC**

Pendent control panel (all functions).
Available for P serie.



## New range Iberdrill Factory



From the largest and most modern to the most modest workshop company needs one or more drill presses among their machines. Many of these companies already have an **IBERDRILL** drill and are aware of the strength, quality and durability thereof.

Other companies however, for different reasons, have been unable to learn the advantages of *IBERDRILL* drills, until now.

Based on the drilling machines that we have been manufacturing for over 50 years, we offer a new range of drills, starting from the basic specifications, the **IBERDRILL FACTORY** range.

After making stringent performance tests, we adjusted the technical features of our drills to create this new range with basic equipment and thus to compete in the international market with a more competitive price.

The drills **IBERDRILL FACTORY** are Spanish-made, respecting quality standards that characterize all **IBERDRILL** drills.

### IZ-32







R: Coolant

MG+R: Rotating table plate + coolant













ø 32 mm

M 20

1,8/3,2 CV

МТ 3

120 mm

100 mm 250 mm





#### || STANDARD EQUIPMENT

- Depth scale and adjustable depth stop
- Automatic tool ejector
- Low voltage electric equipment
- Security microswitch on cover
- Emergency STOP push button
- Spindle reversing switch
- Electric equipment integrated on machine's head
- Safety drill guard with microswitch
- Table with "T" slots
- "CE" mark

### || OPTIONAL EQUIPMENT

Rotating table plate

Worklight Machined base with coolant tank Automatic feed reversing system for tapping

32 Maximum drilling capacity on 60 kg. steel [ø mm] Maximum drilling capacity on 200 HB. cast iron 35 [ø mm] Maximum tapping capacity on 60 kg. steel [mm] M 20 Maximum tapping capacity on 200 HB. cast iron M 24 [mm] 3 Morse Taper MT [Nr.] Drilling depth [mm] 120 Tapping depth [mm] 90 Manual 2 speed motor power [HP] 1,8 / 3,2 Transmission Belt-pulleys Number of speeds 10 Speed range with 2 speed motor 750/1500 rpm 50 Hz 3Ph. 245-355-490-710-835-1240-1670-2000-2480-4000 [rpm] Table dimensions (WxL) [mm] 300 x 270 Column diameter [mm] 100 Distance from spindle centre to column face [mm] 250 Min. 105 / Max. 655 Distance spindle-table [mm] 1.190 Distance spindle-base [mm] Net weight [Kg] 260 Gross weight with packing 320 [Kg] Packing volume [m<sup>3</sup>] 1,03



# *IX-32*





MG: Rotating table plate

R: Coolant

MG+R: Rotating table plate + coolant















ø 32 mi

M 24

2,5/3,5 C

V M

120 mm

100 mm 2

250 mn

### || STANDARD EQUIPMENT

- Depth scale and adjustable depth stop
- Automatic tool ejector
- Low voltage electric equipment
- Security microswitch on cover
- Emergency STOP push button
- Spindle reversing switch
- Electric equipment integrated on machine's head
- Safety drill guard with microswitch
- Table with "T" slots
- "CE" mark

### || OPTIONAL EQUIPMENT

Worklight

Machined base with coolant tank

Automatic feed reversing system for tapping Rotating table plate

OL Mark				
Maximum drilling capacity on 60 kg. steel	[ø mm]	32		
Maximum drilling capacity on 200 HB. cast iron	[ø mm]	35		
Maximum tapping capacity on 60 kg. steel	[mm]	M 24		
Maximum tapping capacity on 200 HB. cast iron	[mm]	M 27		
Morse Taper MT	[Nr.]	3		
Drilling depth	[mm]	120		
Tapping depth	[mm]	90		
Feed		Manual		
2 speed motor power	[HP]	2,5 / 3,5		
Transmission		Gear box		
Number of speeds		8		
Speed range with 2 speed motor 1500/3000 rpm 50 Hz 3Ph.	[rpm]	65-125-185-365-540-1055-1560-3060		
Table dimensions (WxL)	[mm]	300 x 270		
Column diameter	[mm]	100		
Distance from spindle centre to column face	[mm]	250		
Distance spindle-table	[mm]	Min. 85 / Max. 635		
Distance spindle-base	[mm]	1.170		
Net weight	[Kg]	260		
Gross weight with packing	[Kg]	320		
Packing volume	[m³]	1,03		

### IXA-32









MG: Rotating table plate

R: Coolant

MG+R: Rotating table plate + coolant















ø 32 mm

M 24 2,5/3,5 CV

MT 3 120 mm

100 mm 250 mm

### || STANDARD EQUIPMENT

- Depth scale and adjustable depth stop
- Automatic tool ejector
- Low voltage electric equipment
- Security microswitch on cover
- Emergency STOP push button
- Spindle reversing switch
- Electric equipment integrated on machine's head
- Safety drill guard with microswitch
- Table with "T" slots
- "CE" mark

### || OPTIONAL EQUIPMENT

Worklight

Machined base with coolant tank

Automatic feed reversing system for tapping

Rotating table plate



Maximum drilling capacity on 60 kg. steel	[ø mm]	32
Maximum drilling capacity on 200 HB. cast iron	[ø mm]	35
Maximum tapping capacity on 60 kg. steel	[mm]	M 24
Maximum tapping capacity on 200 HB. cast iron	[mm]	M 27
Morse Taper MT	[Nr.]	3
Drilling depth	[mm]	120
Nr. and range of automatic feeds	[mm/rev.]	(2) 0,10 - 0,20
Feed		Automatic
2 speed motor power	[HP]	2,5 / 3,5
Transmission		Gear box
Number of speeds		8
Speed range with 2 speed motor 1500/3000 rpm 50 Hz 3Ph.	[rpm]	65-125-185-365-540-1055-1560-3060
Table dimensions (WxL)	[mm]	300 x 270
Column diameter	[mm]	100
Distance from spindle centre to column face	[mm]	250
Distance spindle-table	[mm]	Min. 85 / Max. 635
Distance spindle-base	[mm]	1.170
Net weight	[Kg]	260
Gross weight with packing	[Kg]	320
Packing volume	[m³]	1,03



# *IZ-35*



















M 27

MT 4

125 mm

ø 35 mm

150 mm

300 mm

|| STANDARD EQUIPMENT

- Depth scale and adjustable depth stop
- Automatic tool ejector
- Low voltage electric equipment
- Security microswitch on cover
- Electronic inverter with digital rpm counter
- Emergency STOP push button
- Spindle reversing switch
- Electric equipment integrated on machine's head
- Safety drill guard with microswitch
- Table with "T" slots
- Automatic feed reserving system for tapping
- "CE" mark

### || OPTIONAL EQUIPMENT

Worklight

Machined base with coolant tank Rotating table plate

Maximum drilling capacity on 60 kg. steel	[ø mm]	35
Maximum drilling capacity on 200 HB. cast iron	[ø mm]	40
Maximum tapping capacity on 60 kg. steel	[mm]	M 27
Maximum tapping capacity on 200 HB. cast iron	[mm]	M 33
Morse Taper MT	[Nr.]	4
Drilling depth	[mm]	150
Feed		Manual
Motor power	[HP]	4
Transmission		Belt-pulleys
Number of speeds		Variable by electronic inverter
Speed range with motor 1500 rpm 50 Hz 3Ph.	[rpm]	100 - 2000
Table dimensions (WxL)	[mm]	400 x 420
Column diameter	[mm]	125
Distance from spindle centre to column face	[mm]	300
Distance spindle-table	[mm]	Min. 90 / Max. 890
Distance spindle-base	[mm]	1.250
Net weight	[Kg]	345
Gross weight with packing	[Kg]	395
Packing volume	[m³]	1,52

# **IZA-35**



















ø 35mm

mm M 27

4 C\

MT 4 150 n

150 mm 125 mm 300 mm

#### || STANDARD EQUIPMENT

- Depth scale and adjustable depth stop
- Automatic tool ejector
- Low voltage electric equipment
- Security microswitch on cover
- Electronic inverter with digital rpm counter
- Emergency STOP push button
- Spindle reversing switch
- Electric equipment integrated on machine's head
- Safety drill guard with microswitch
- Table with "T" slots
- Automatic feed reserving system for tapping
- "CE" mark

#### || OPTIONAL EQUIPMENT

Worklight Machined base with coolant tank Rotating table plate



Maximum drilling capacity on 60 kg. steel	[ø mm]	35
Maximum drilling capacity on 200 HB. cast iron	[ø mm]	40
Maximum tapping capacity on 60 kg. steel	[mm]	M 27
Maximum tapping capacity on 200 HB. cast iron	[mm]	M 33
Morse Taper MT	[Nr.]	4
Drilling depth	[mm]	150
Nr. and range of automatic feeds	[mm/rev.]	(3) 0,10-0,20-0,30
Feed		Automatic
Motor power	[HP]	4
Transmission		Belt
Number of speeds		Variable by electronic inverter
Speed range with motor 1500 rpm 50 Hz 3Ph.	[rpm]	100 - 2000
Table dimensions (WxL)	[mm]	400 x 420
Column diameter	[mm]	125
Distance from spindle centre to column face	[mm]	300
Distance spindle-table	[mm]	Min. 90 / Max. 890
Distance spindle-base	[mm]	1.250
Net weight	[Kg]	360
Gross weight with packing	[Kg]	410
Packing volume	[m³]	1,52



# IZ-40





MGI: Rotating and tilting table

R: Coolant

MGI+R: Rotating and tilting table + Coolant













ø 40 mm

M 30

1,8/3,2 CV

MT 4

150 mm 125 mm

300 mm

|| STANDARD EQUIPMENT

- Depth scale and adjustable depth stop
- Automatic tool ejector
- Low voltage electric equipment
- Security microswitch on cover
- Emergency STOP push button
- Spindle reversing switch
- Electric equipment integrated on machine's head
- Safety drill guard with microswitch
- Table with "T" slots
- "CE" mark

### || OPTIONAL EQUIPMENT

Worklight

Machined base with coolant tank Automatic feed reversing system for tapping Rotating and tilting table

Maximum drilling capacity on 60 kg. steel	[ø mm]	40
Maximum drilling capacity on 200 HB. cast iron	[ø mm]	45
Maximum tapping capacity on 60 kg. steel	[mm]	M 30
Maximum tapping capacity on 200 HB. cast iron	[mm]	M 32
Morse Taper MT	[Nr.]	4
Drilling depth	[mm]	150
Feed		Manual
2 speed motor power	[HP]	1,8 / 3,2
Transmission		Mechanical variator
Number of speeds		Variable
Speed range with motor 750/1500 rpm 50 Hz 3Ph.	[rpm]	80 - 1.170
Table dimensions (WxL)	[mm]	400 x 420
Column diameter	[mm]	125
Distance from spindle centre to column face	[mm]	300
Distance spindle-table	[mm]	Min. 150 / Max. 950
Distance spindle-base	[mm]	1.310
Net weight	[Kg]	295
Gross weight with packing	[Kg]	345
Packing volume	[m³]	1,52

# **IZA-40**





















ø 40 mm

M 30

1,8/3,2 CV

MT 4

300 mm 125 mm

### || STANDARD EQUIPMENT

#### - Depth scale and adjustable depth stop

- Automatic tool ejector
- Low voltage electric equipment
- Security microswitch on cover
- Emergency STOP push button
- Spindle reversing switch
- Electric equipment integrated on machine's head
- Safety drill guard with microswitch
- Table with "T" slots
- "CE" mark

### || OPTIONAL EQUIPMENT

Worklight

Machined base with coolant tank Automatic feed reversing system for tapping Rotating and tilting table



Maximum drilling capacity on 60 kg. steel	[ø mm]	40
Maximum drilling capacity on 200 HB. cast iron	[ø mm]	45
Maximum tapping capacity on 60 kg. steel	[mm]	M 30
Maximum tapping capacity on 200 HB. cast iron	[mm]	M 32
Morse Taper MT	[Nr.]	4
Drilling depth	[mm]	150
Feed		Automatic
Nr. and range of automatic feeds	[mm/rev.]	(2) 0,10 - 0,20
2 speed motor power	[HP]	1,8 / 3,2
Transmission		Mechanical variator
Number of speeds		Variable
Speed range with motor 750/1500 rpm 50 Hz 3Ph.	[rpm]	80 - 1.170
Table dimensions (WxL)	[mm]	400 x 420
Column diameter	[mm]	125
Distance from spindle centre to column face	[mm]	300
Distance spindle-table	[mm]	Min. 150 / Max. 950
Distance spindle-base	[mm]	1.310
Net weight	[Kg]	295
Gross weight with packing	[Kg]	345
Packing volume	[m³]	1,52



# IXA-40





MGI: Rotating and tilting table

R: Coolant

MGI+R: Rotating and tilting table + Coolant













ø 40 mm

M 30

3CV

MT 4 15

150 mm 125 mm

300 mm

|| STANDARD EQUIPMENT

- Depth scale and adjustable depth stop
- Automatic tool ejector
- Low voltage electric equipment
- Thermomagnetic switch
- Emergency STOP push button
- Spindle reversing switch
- Electric equipment integrated on machine's head
- Safety drill guard with microswitch
- Table with "T" slots
- "CE" mark

### || OPTIONAL EQUIPMENT

Worklight

Machined base with coolant tank
Automatic feed reversing system for tapping
Rotating and tilting table

Maximum drilling capacity on 60 kg. steel	[ø mm]	40
Maximum drilling capacity on 200 HB. cast iron	[ø mm]	44
Maximum tapping capacity on 60 kg. steel	[mm]	M 30
Maximum tapping capacity on 200 HB. cast iron	[mm]	M 32
Morse Taper MT	[Nr.]	4
Drilling depth	[mm]	150
Nr. and range of automatic feeds	[mm/rev.]	(3) 0,10 - 0,20 - 0,30
Feed		Automatic
Motor power	[HP]	3
Transmission		Gear box
Number of speeds		9
Speed range with motor 1500 rpm 50 Hz 3Ph.	[rpm]	132-194-277-319-466-666-883-1296-1852
Table dimensions (WxL)	[mm]	400 x 420
Column diameter	[mm]	125
Distance from spindle centre to column face	[mm]	300
Distance spindle-table	[mm]	Min. 90 / Max. 890
Distance spindle-base	[mm]	1.250
Net weight	[Kg]	400
Gross weight with packing	[Kg]	450
Packing volume	[m³]	1,52

# IXA-50





R: Coolant















180 mm 150 mm 350 mm



|| STANDARD EQUIPMENT

- Rotating and tilting table
- Automatic tool ejector
- Low voltage electric equipment
- Thermomagnetic switch
- Emergency STOP push button
- Spindle reversing switch
- Electric equipment integrated on machine's head
- Safety drill guard with microswitch
- Table with "T" slots
- "CE" mark

### || OPTIONAL EQUIPMENT

Worklight

Machined base with coolant tank Automatic feed reversing system for tapping

Maximum drilling consoity on 60 kg atool	[ø mm]	50
Maximum drilling capacity on 60 kg. steel		
Maximum drilling capacity on 200 HB. cast iron	[ø mm]	54
Maximum tapping capacity on 60 kg. steel	[mm]	M 35
Maximum tapping capacity on 200 HB. cast iron	[mm]	M 38
Morse Taper MT	[Nr.]	4
Drilling depth	[mm]	180
Nr. and range of automatic feeds	[mm/rev.]	(3) 0,10 - 0,20 - 0,30
Feed		Automatic
Motor power	[HP]	4
Transmission		Gear box
Number of speeds		9
Speed range with motor 1500 rpm 50 Hz 3Ph.	[rpm]	132-194-277-319-466-666-883-1296-1852
Table dimensions (WxL)	[mm]	480 x 480
Column diameter	[mm]	150
Distance from spindle centre to column face	[mm]	350
Distance spindle-table	[mm]	Min. 80 / Max. 880
Distance spindle-base	[mm]	1.225
Net weight	[Kg]	490
Gross weight with packing	[Kg]	540
Packing volume	[m³]	1,52



# BATTERIES Round column drills

An ample fixed work table is often interesting because:

- It offers greater convenience for the positioning of the necessary parts and elements.
- Bulky or heavy pieces can be secured to the work table.

For these cases we offer our drill batteries, machines whose construction has one over-riding rule: **Flexibility**.

As well as for bulky or heavy pieces, these assemblies are very interesting for jobs in big batches where the piece must receive more than one operation as it moves from one machine head to another, receiving each operation in turn. Naturally, each machine head can be equipped differently according to the function of the operation (automatic drilling cycle, automatic tapping cycle, spotfacing, etc.)

In *IBERDRILL* we offer you an endless number of combinations so that you can set up the machine to match your needs exactly. Tables of different widths and/or lengths can be combined with one, two, three... up to six machines heads. Detailed information on the different sizes of table and number of machine heads con be found on pages 47-49





### **SERIES**

EK

Z

Z

X

X

B

C

B



18/25

25

32

34/40

32

34/40

40


40

40/50

50

50


Drill with fixed table and rise and falling head



390 x 520



Dimensions in mm



AxB

600 x 600



Drill with extralarge fixed table and rise and falling head




390 x 1040 390 x 1560 390 x 2080 390 x 2600 390 x 3120



600 x 1200 600 x 2000 600 x 2680 600 x 3280


600 x 3880



Drill batteries 2 to 6 headstocks

44 390 x 1040 क्षिप 390 x 1560 क्षिप्रेय 390 x 2080 क्षिप्रेय 390 x 2600 क्षिप्रेय 390 x 3120





600 x 1200 600 x 2000 600 x 2680 600 x 3280 600 x 3880



# BATTERIES Prismatic column drills

These assemblies are extremely interesting in jobs of long production series where the piece undergoes more than one operation, moving from one machine head to another, receiving each operation in turn. Naturally, each machine head can be equipped differently according to the function of the operation (automatic drilling cycle, automatic tapping cycle, spotfacing, etc.). In many cases, these solutions are much more productive than machines such as machining centres and at a much lower cost.







BP-50 with extralarge table of 400 x 1500 mm. for the drilling of rods using a multi-spindle drilling head arranged in a line.



EBP-70 STANDARD with PMC pendent control panel.

### **AVAILABLE TABLES**

EBP-50


EBP-70

### АхВ

600 x 800 600 600 x 1400 600 600 x 2080 600 600 x 2680 600

### АхВ

600 x 1040 600 x 1840 600 x 2640 600 x 3440



Dimensions in mm.



4BP-40 drill battery with a 400 x 2050 mm. worktable supplied to a subcontractor of the railway industry.



# SPECIAL CONSTRUCTIONS

# SPECIAL CONSTRUCTIONS OF ROUND COLUMN






Simultaneous drilling of 76 holes in a paddle pallet.



### SPECIAL CONSTRUCTIONS OF PRISMATIC COLUMN





4 Positions rotating table for circular drill battery with syncronized hydraulic clamping tools.

2 Headstock drill battery including full guarding, automatic doors, working area division, syncronized clamping tools, automatic chip conveyor and outside control panel.



Our experience comes from the manufacturing of hundreds of machines, hand in hand with our clients, carrying out in practice projects of "shared engineering": responding to the problems and needs that the client has with solutions that our experience tells us are the most appropriate. This sharing of needs and experience has led to ingenious solutions and machines.

Numerous applications of our machines are to be found in the automobile components sector, manufacturing of valves, flanges, etc., providing solutions for productivity and cost machine/piece which are unbeatable even by the most sophisticated numerical control machines.



Hydraulic self-centering clamping tools for automotion hinge.







Multi-spindle headstock drilling detail of car handwheels.



- Position 1: loading with automatic regulation of the piece length.
- Position 2: drilling operation.
- Position 3: tapping operation.
- Position 4: automatic ejection of the pieces to the basket.

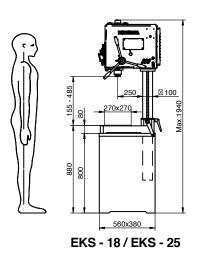


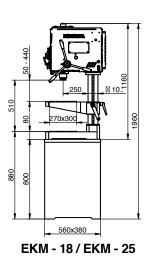
Multi-spindle headstock drilling of car handwheels, under strict technical and security standards.

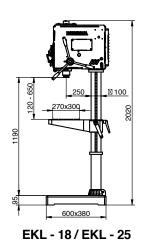


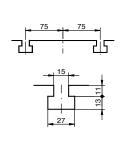
# **DIMENSIONS**Round column

# **EK SERIES**

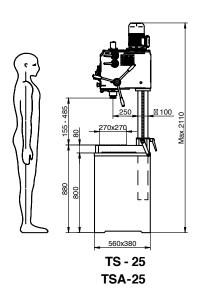


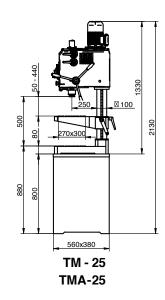


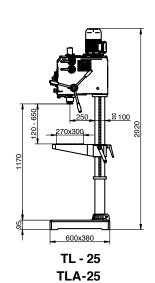




# **T SERIES**

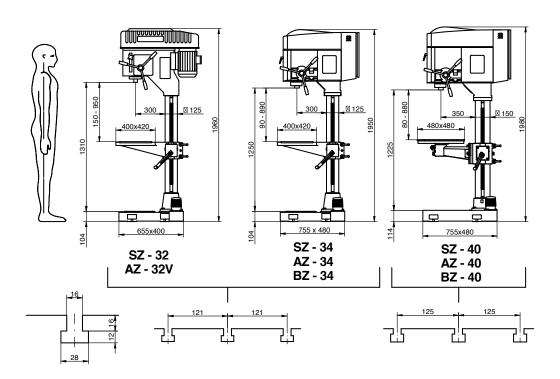




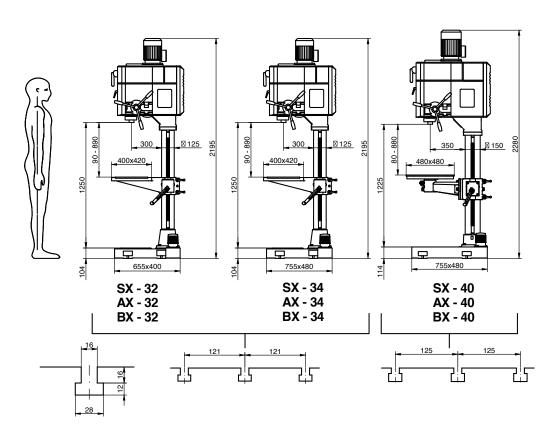




### **Z SERIES**

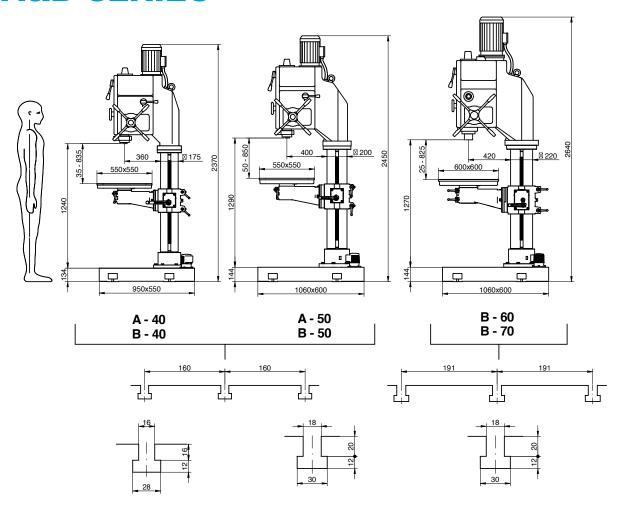


### X SERIES

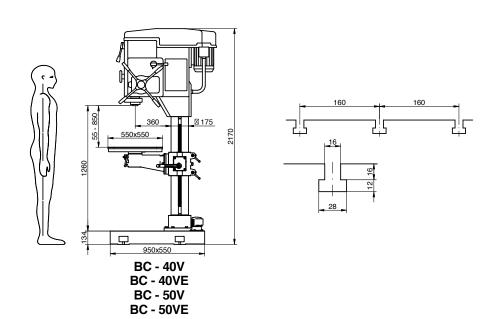




# **A&B SERIES**

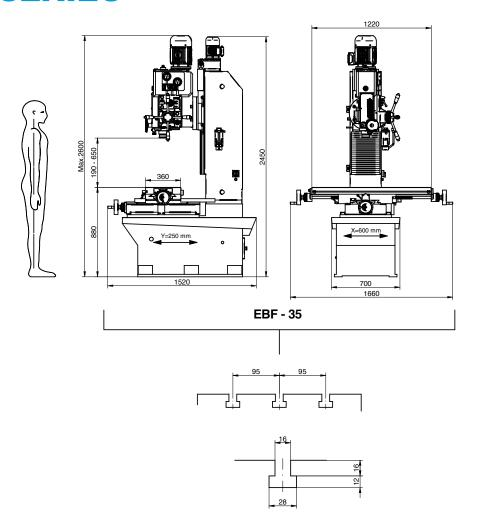


# **C SERIES**





# **F SERIES**

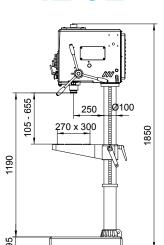




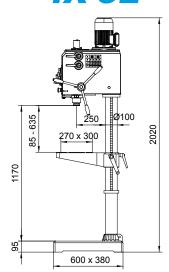
### **DIMENSIONS**

Iberdrill Factory

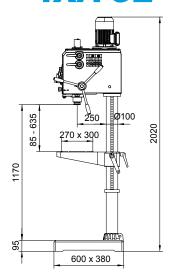
IZ 32



IX 32

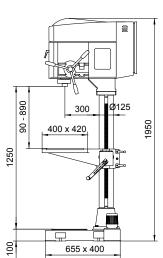


**IXA 32** 

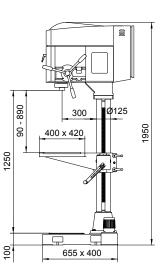


*IZ 35* 

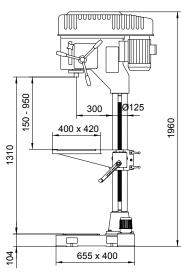
600 x 380



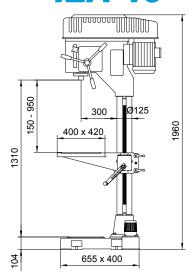
**IZA 35** 



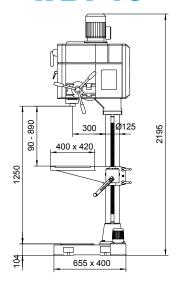
IZ 40



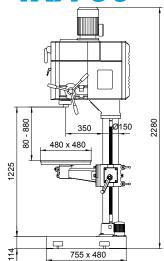
**IZA 40** 



**IXA 40** 



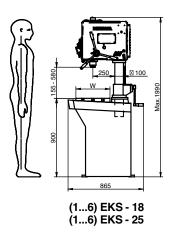
**IXA 50** 



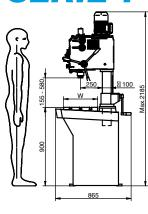
### **IBERDRILL**

### **DIMENSIONS Batteries**

### SERIE EK

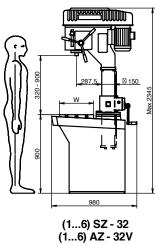


### SERIE T

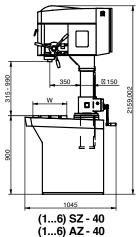


(1...6) TS - 25

# **SERIE Z**

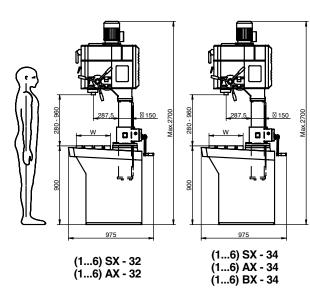


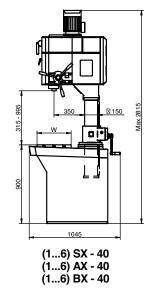
(1...6) SZ - 34 (1...6) AZ - 34 (1...6) BZ - 34



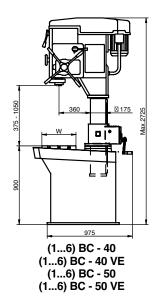
(1...6) BZ - 40

# **SERIE X**





### **SERIE C**

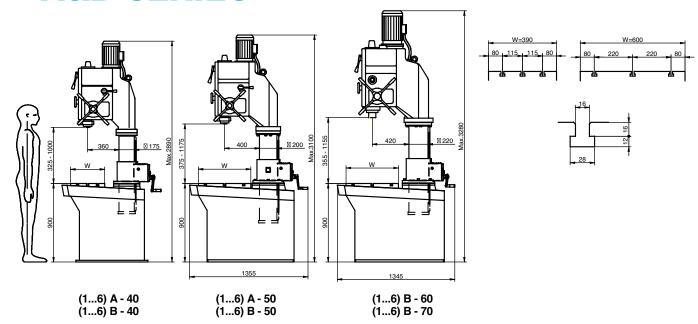


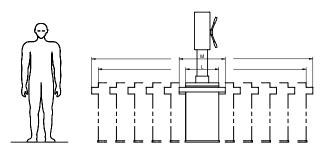


# **DIMENSIONS**

Batteries

# **A&B SERIES**



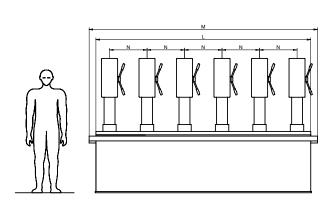


	MODEL								M
1KS-18 1KS-25 1EKS-18 1EKS-25	1TS-25	1SZ-32 1AZ-32V	1SX-32 1AX-32	1AZ-34/40	1SX-34/40 1AX-34/40 1BX-34/40	1A-40 1B-40	390	520	680
							0p	tional tabl	es

MODEL			WL		M
1A-50 1B-50	1B-60	1B-70	600	600	800

1		MODEL						WL		М
								390	1040	1200
	1KS-18		107.00	10V 00	1SZ-34/40	1SX-34/40	1 4 40	390	1560	1720
	1KS-25 1EKS-18	1TS-25	1SZ-32 1AZ-32V	1SX-32 1AX-32		1AX-34/40	1A-40 1B-40	390	2080	2240
	1EKS-16		1AZ-3ZV	1AA-32	1BZ-34/40	1BX-34/40	10-40	390	2600	2760
								390	3120	3280

Optional tables							
	MODEL		WL		M		
	1B-60	1B-70	600	1200	1400		
44.50			600	2000	2200		
1A-50 1B-50			600	2680	2880		
10-00			600	3280	3480		
			600	3880	4080		

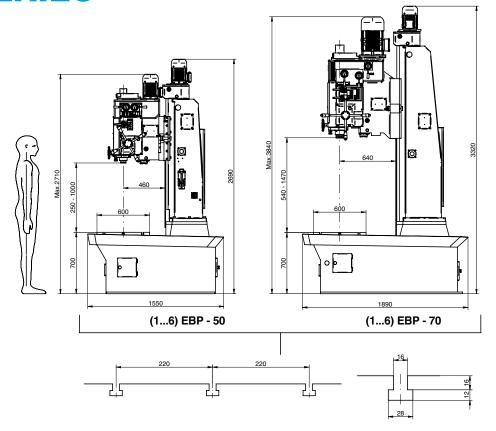


MODEL					WL		MN			
S-18 2KS-25 2EKS-18 2EKS-25	2TS-25	2SZ-32 2AZ-32V	2SX-32 2AX-32	2SZ-34/40 2AZ-34/40 2BZ-34/40	2SX-34/40 2AX-34/40 2BX-34/40	2A-40 2B-40	390	1040	1200	550
3KS-18 3KS-25 3EKS-18 3EKS-25	3TS-25	3SZ-32 3AZ-32V	3SX-32 3AX-32	3SZ-34/40 3AZ-34/40 3BZ-34/40	3SX-34/40 3AX-34/40 3BX-34/40	3A-40 3B-40	390	1560	1720	550
4KS-18 4KS-25 4EKS-18 4EKS-25	4TS-25	4SZ-32 4AZ-32V	4SX-32 4AX-32	4SZ-34/40 4AZ-34/40 4BZ-34/40	4SX-34/40 4AX-34/40 4BX-34/40	4A-40 4B-40	390	2080	2240	550
5KS-18 5KS-25 5EKS-18 5EKS-25	5TS-25	5SZ-32 5AZ-32V	5SX-32 5AX-32	5SZ-34/40 5AZ-34/40 5BZ-34/40	5SX-34/40 5AX-34/40 5BX-34/40	5A-40 5B-40	390	2600	2760	550
6KS-18 6KS-25 6EKS-18 6EKS-25	6TS-25	6SZ-32 6AZ-32V	6SX-32 6AX-32	6SZ-34/40 6AZ-34/40 6BZ-34/40	6SX-34/40 6AX-34/40 6BX-34/40	6A-40 6B-40	390	3120	3280	550

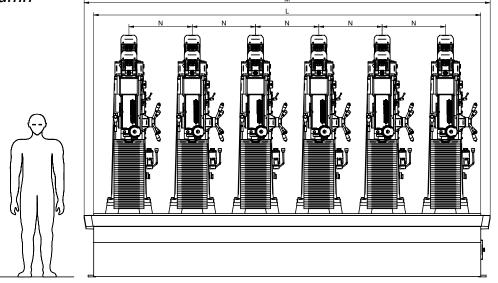
MO	DEL	WL		MN	
2A-50 2B-50	2B-60 2B-70	600	1200	1400	700
3A-50 3B-50	3B-60 3B-70	600	2000	2200	700
4A-50 4B-50	4B-60 4B-70	600	2680	2880	700
5A-50 5B-50	5B-60 5B-70	600	3120	3320	700
6A-50	6B-60	600	3720	3920	700



# P SERIES



### Prismatic Column



MODEL	LM		N
EBP-50	800	1010	-
2EBP-50	1400	1610	700
3EBP-50	2080	2290	700
4EBP-50	2680	2890	700
5EBP-50	3480	3690	700
6EBP-50	4080	4290	700

MODEL	LM		N
EBP-70	1040	1290	1
2EBP-70	1840	2090	800
3EBP-70	2640	2890	800
4EBP-70	3440	3690	800
5EBP-70	4160	4410	800
6EBP-70	5360	5610	800





### www.erlogroup.com

Txerloie auzoa nº3 20720 AZKOITIA (SPAIN) T:+34 943 85 13 27

 ${\sf Email:iberdrill@erlogroup.es}$ 

